# **Medicinal Cannabis**

University of Cincinnati Department of Psychiatry & Behavioral Neuroscience Grand Rounds – Kaplan Endowed Lecture

### September 8, 2021

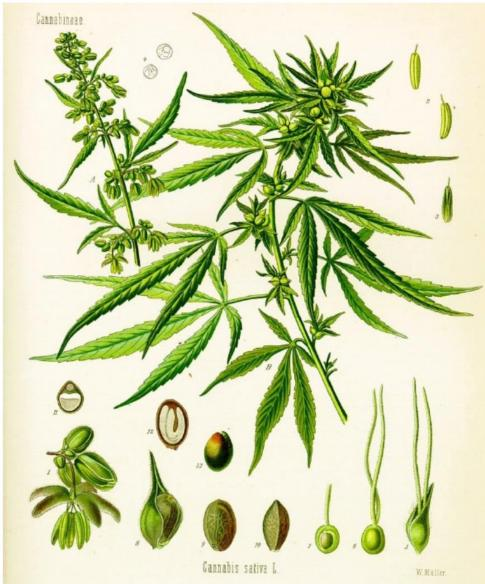
### Igor Grant, MD, Director

Co-Directors J. Hampton Atkinson, MD & Thomas D. Marcotte, PhD

www.cmcr.ucsd.edu



## Cannabis sativa (C. sativa)

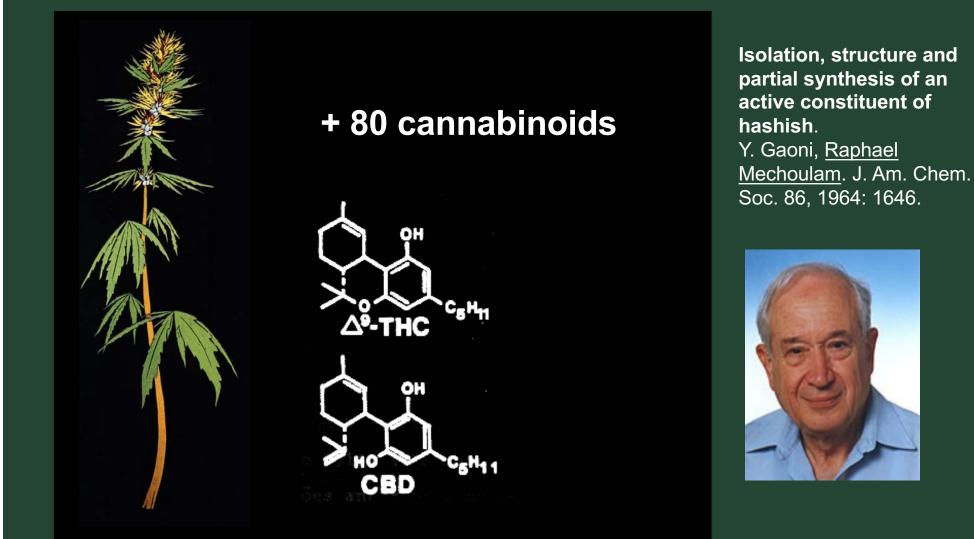


Cannabis sativa L. A) Flowering male staminate. B) Fruiting female pistillate plant:

**1** male staminate flower; 2 stamen (anther and short filament); 3 stamen; 4 pollen grains; 5 female pistillate flower with bract; 6 female flower without bract; 7 female flower showing ovary, longitudinal section; 8 fruit (the fruit is the seed, technically achene) with bract; 9 fruit without bract: 10 fruit (side view); **11** fruit (cross-section); **12** fruit (longitudinal section); 13 fruit without pericarp (hulled).



# Marijuana Compounds

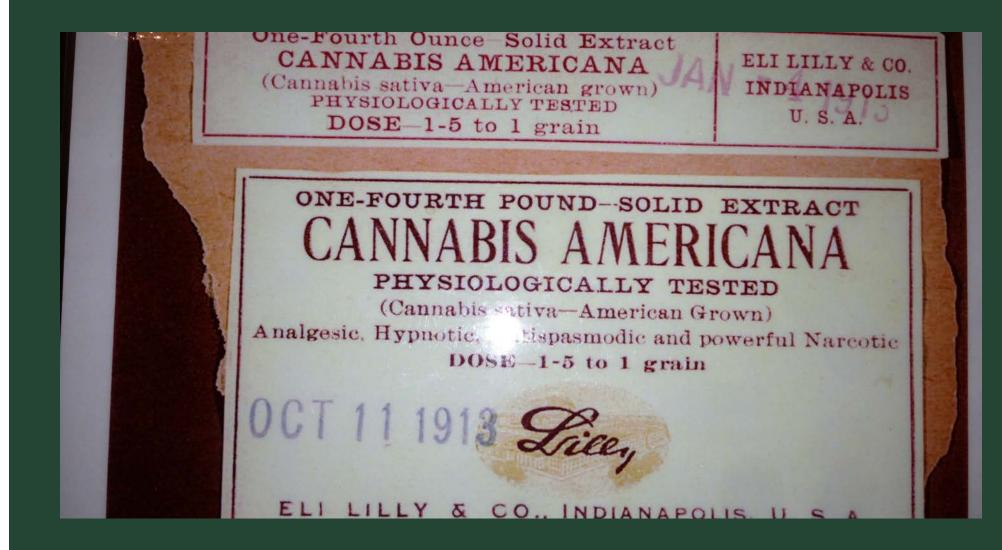


Slide information courtesy of Dr. José Alexandre de Souza Crippa, Department of Neurosciences and Behavior, Ribeirão Preto Medical School, University of São Paulo, Brazil



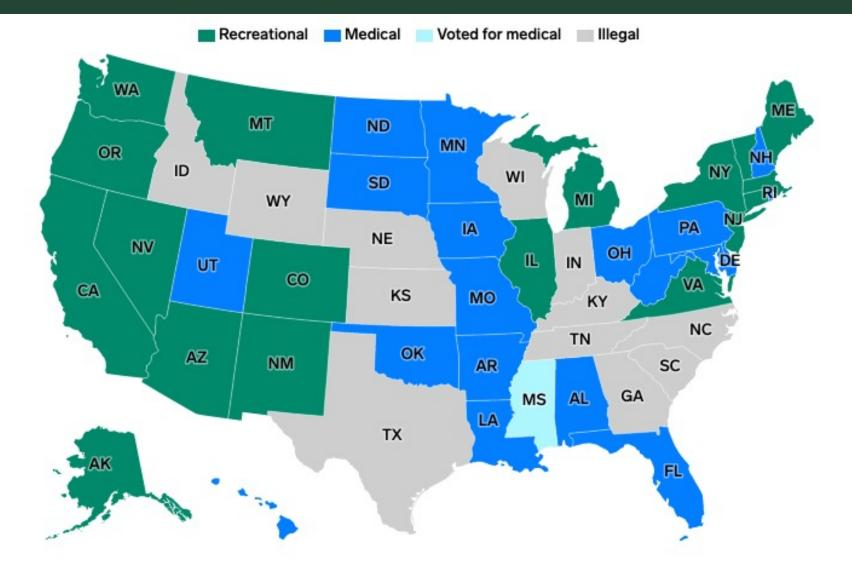
CMCR

### **Cannabis: not a new medicine**





### Cannabis Legalization by State, July 2021



Source: Berke, Gal & Lee/Business Insider, July 2, 2021

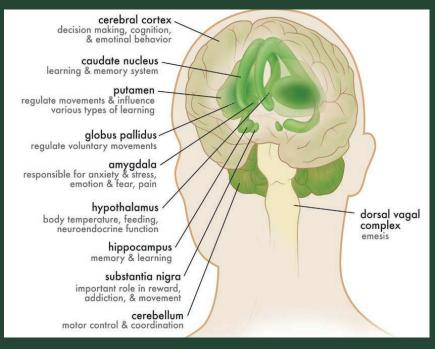
CMCR

# Cannabis Comes in from the Cold: A Tale of Science and Politics

- Persistent anecdotal reports of benefits
- Political shifts favoring medicinal access (in the United States, most states now provide for some measure of access)
- Discovery of the endocannabinoid system
  - CB1 and CB2 receptors
  - Anandamide<sup>1</sup>
  - 2-arachidonoylglycerol<sup>2,3</sup> and other signaling molecules

— Development of synthetic molecules: agonists, partial agonists, antagonists, and other modifiers (e.g., inhibitors of fatty acid amide hydrolase [FAAH]. FAAH breaks down anandamide)

#### Distribution of CB1 Receptors

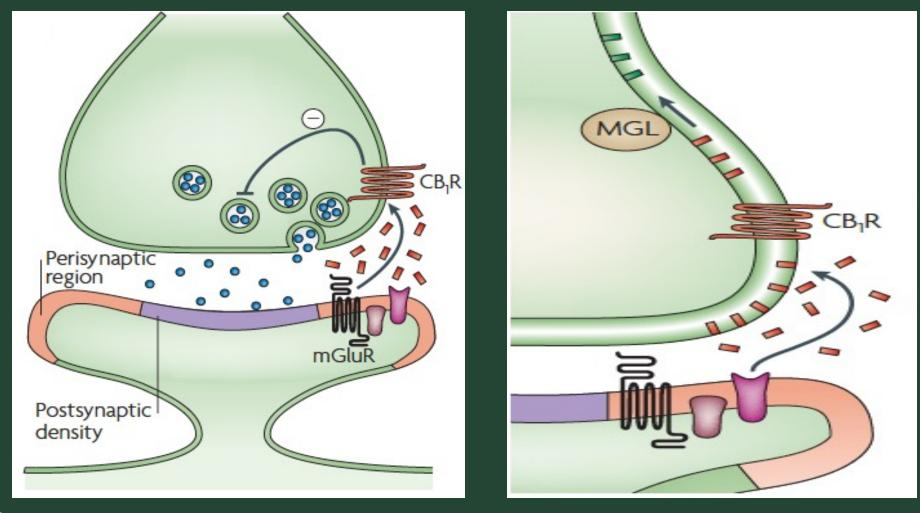


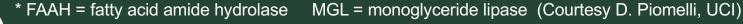
- 1. Devane, et al. Science. 1992;258(5090):1946-1949. 2. Sugiura, et al. Biochem Biophys Res Commun. 1995;215:89-97.
- 3. Mechoulam R. Biochem Pharmacol. 1995;50:83-90.



### **"Circuit Breaker" Function of CB Receptors**

Neurotransmitter (eg., glutamate) action on post synaptic cells triggers them to release endocannabinoids (EC) that act on presynaptic CB receptors to regulate neurotransmission. The EC are then inactivated by FAAH or MGL\*







# University of California Center for Medicinal Cannabis Research (CMCR)

Igor Grant, MD, Director

**Co-Directors** J. Hampton Atkinson, MD & Thomas D. Marcotte, PhD

Investigators

Barth Wilsey, MD; Mark Wallace, MD; Ron Ellis, MD, PhD; David Grelotti, MD; Robert Fitzgerald, PhD; Jeremiah Momper, PhD; Brook Henry, PhD; Alysson Muotri, PhD; William Perry, PhD; Gabriel Silva, PhD; Ji Sun, PharmD; Doris Trauner, MD; Jared Young, PhD

**Senior Staff** 

Jennifer Marquie-Beck, MPH, Felicia Roston, Carla Ingle, Clint Cushman, Debra Cookson, MPH



www.cmcr.ucsd.edu

# **California Events Leading To CMCR**

November 1996: September 1999: August 2000:

September 2003:

November 2016:

February 2021:

**Current portfolio** 

California passes Prop 215

Medical Marijuana Research Act of 1999, (SB 847)

Center for Medicinal Cannabis Research established at the Univ of California San Diego

Amendment to Medical Marijuana Research Act of 1999, sunset restrictions removed (SB 295)

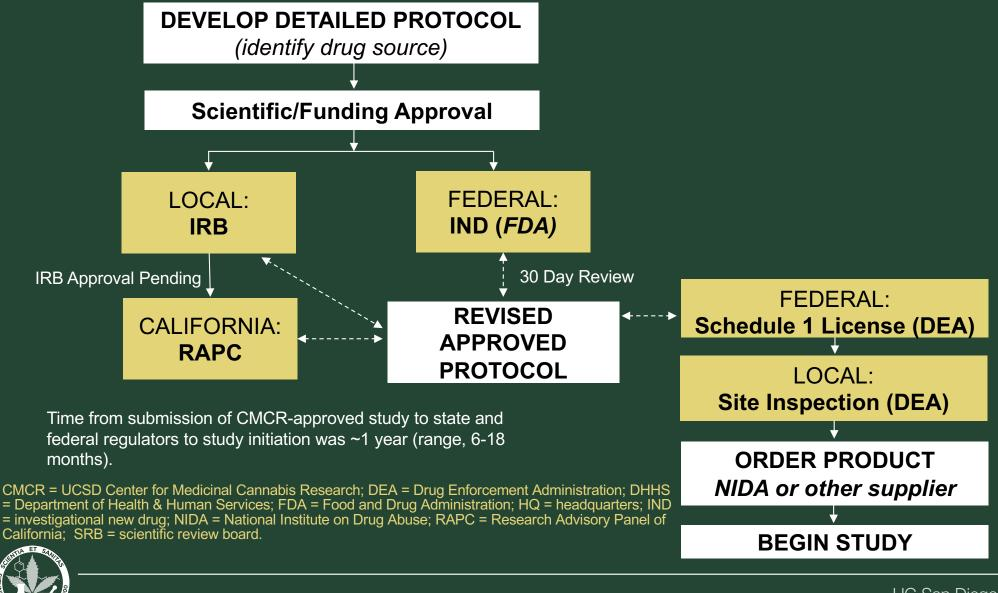
Proposition 64 allocates \$2M/yr to CMCR to continue its mission

CMCR Reference Lab contracted by California Bureau of Cannabis Control

Total funding ~ 40M combination of NIH, State and Private sources



Because Cannabis Is a Schedule 1 Drug, and the Only Legal Source Is the Federal Government\*, Medical Studies Are Challenging \*As of 2021 DEA may be licensing at least 4 new manufacturers



CMCR

### **DEA Scheduling**

- **I** No currently accepted medical use and high potential for abuse
- II High potential for abuse, potentially leading to dependence
- **III** Moderate to low potential for physical and psychological dependence
- **IV** Low potential for abuse or dependence
- V Lower abuse risk then IV, limited quantities of narcotics; (antidiarrheal, analgesic)

			1	Ш	Ш	IV	V
тнс	Plant		$\checkmark$				
	Synthetic	Nabilone (Cesamet)		$\checkmark$			
	Synthetic	Dronabinol (Syndros)		$\checkmark$			
	Synthetic	Dronabinol (Marinol)			$\checkmark$		
CBD	Plant*		$\checkmark$				
	Synthetic <sup>+</sup>		-	-	-	-	-
	Plant-based	Epidiolex	-	-	-	-	-
	Hemp^		-	-	-	-	-



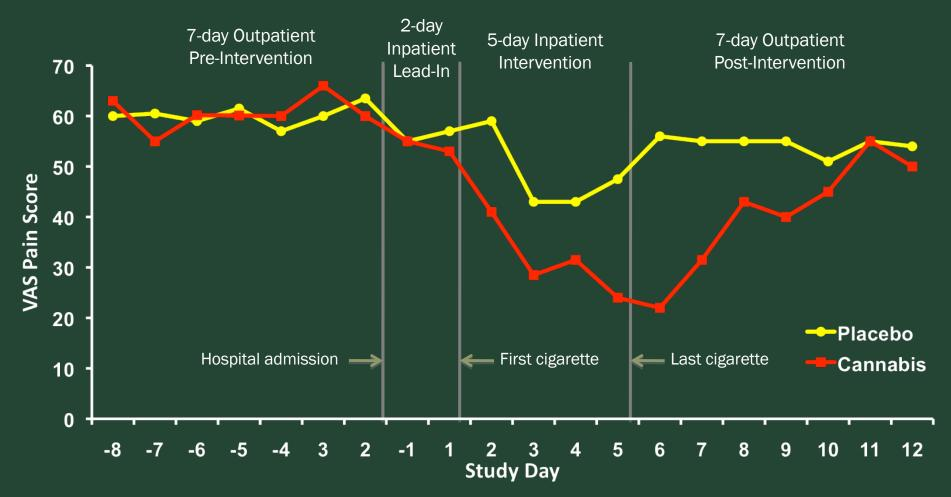
**MCR** 

\* > 0.3% THC content \*No detectable THC ^ THC content 0.3% or less

### **Study Locations**



# CMCR Abrams et al study: Cannabis reduces HIV Neuropathic Pain



Placebo controlled double blind randomized trial of 4% THC containing vs 0%THC MJ cigarettes administered 3x/day for 5 days.

Source: Abrams, D. I. et al. Neurology 2007;68:515-521



# **CMCR Clinical Studies completed**

SITE	DISORDER	DESIGN	Ν	DOSE (% THC)	Result
Mark Wallace UCSD	Healthy Volunteers (Experimentally-Induced Pain)	Crossover RCT	15	0%, 2%, 4%, 8%	+
Donald Abrams UCSF	HIV Neuropathy, Experimental Pain	Parallel Groups RCT	50	0%, 3.5%	+
Ronald Ellis UCSD	HIV Neuropathy	Crossover RCT	28	0%, 1-8%	+
Barth Wilsey UC Davis	Neuropathic Pain, Experimental Pain	Crossover RCT	33	0%, 3.5%, 7%	+
Barth Wilsey UC Davis	Neuropathic Pain	Crossover RCT	39	0%, 1.29%, 3.53% (Vaporized)	+
Jody Corey- Bloom UCSD	MS Spasticity	Crossover RCT	30	0%, 4%	+
Mark Wallace UCSD	Diabetic Neuropathy	Crossover RCT	16	0%, 2%, 4%, 7%	+



### **Current and Pending CMCR Studies**

- **1.** Vaporized cannabis and dronabinol in low back pain
- 2. Oral THC/CBD in essential tremor
- 3. CBD in severe autism
- 4. CBD in schizophrenia
- 5. Vaporized cannabis in neuropathic pain
- 6. Effects of THC and CBD on endocannabinoids in bipolar
- 7. CBD in rheumatoid arthritis
- 8. CBD for sleep disorders
- 9. CBD for anorexia nervosa
- 10. Cannabigerol, THC, CBD in pain
- **11.** Cannabis effects on driving
- **12.** CBD to reduce alcohol craving (rodent)
- 13. CBD effects on blood pressure and metabolic syndrome (rodent)
- 14. THC effects on Type 2 diabetes
- **15.** THC effects on gut barrier function (rodent)
- 16. Effects of THC and CBD on attenuating opioid abuse and addiction (rodent)



CMCR

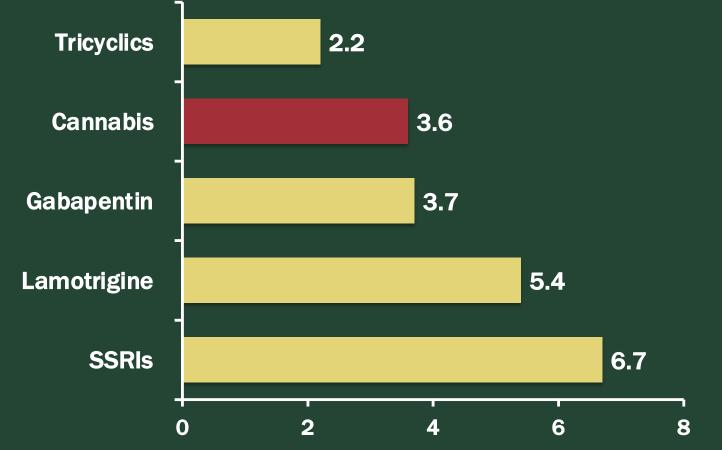
# How effective is cannabis relative to other pain medications? Number-Needed-to-Treat

- Number-Needed-to-Treat (NNT) = 1/Proportion improved in experimental condition – Proportion improved on placebo
- Ex: If 30% reduction in pain intensity = "Improved" and 60% "improve" in the experimental condition, while 30% "improve" in the placebo condition, then 0.60 – 0.30 = 0.30 and

### NNT = 1/.30 = 3.3



# **Common Analgesics for Neuropathic Pain**



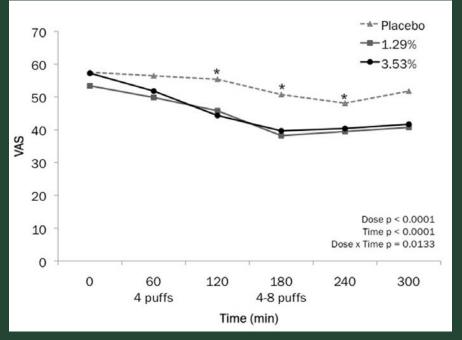
#### Number Needed to Treat

\*Number Needed to Treat to to achieve a 30% reduction in pain.

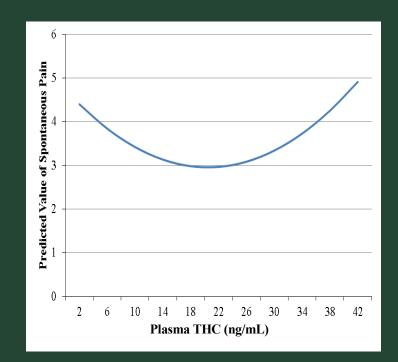


### **Optimal dosage?: Therapeutic window?**

Low-dose inhaled THC (~1.5%) resulted in equivalent analgesia to ~4% with minimal psychotropic effects in patients with neuropathic pain Greatest analgesia at mid-range dose (ng/ml) in participants with painful diabetic peripheral neuropathy suggests a therapeutic window



Wilsey B, Marcotte T, Deutsch R, Gouaux B, Sakai S, Donaghe H. Low-dose vaporized cannabis significantly improves neuropathic pain. J Pain 2013



Wallace, M. et al. (In submission)



### National Academies Report (2017) Evidence for Therapeutic Benefits of Cannabis

- Substantial/conclusive evidence of cannabinoid efficacy in:
  - » chronic pain
  - » Spasticity of multiple sclerosis
  - » Control of nausea

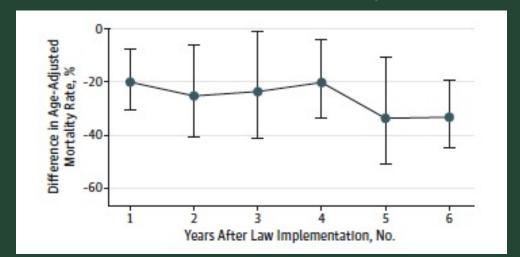
### Moderate evidence of cannabinoid efficacy in :

- Improving sleep in those with chronic medical conditions, eg., chronic pain, fibromyalgia etc.
- Limited evidence of cannabinoid efficacy in
  - » Treatment of certain anxiety disorders and PTSD
  - » Promoting appetite and weight gain
- No or insufficient evidence of cannabinoid efficacy in
  - Treatment of cancers, irritable bowel syndrome, epilepsy, movement disorders due to Huntington Disease or Parkinson Disease, Schizophrenia



**Ref: The Health Effects of Cannabis and Cannabinoids.** Washington (DC): National Academies Press (US); 2017

# Cannabis May Reduce Opioid Use States With and Without Medicinal Cannabis

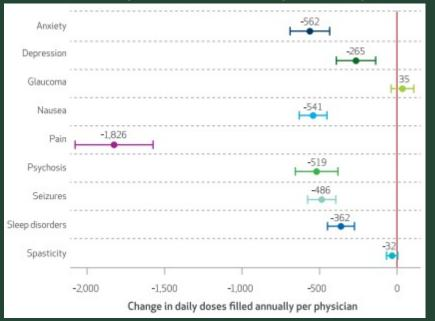


MCR

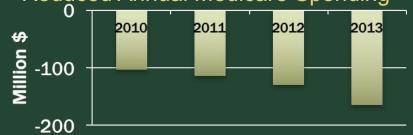
Lower Opioid Overdose Mortality Rates

Bachhuber et al., 2014; JAMA Internal Med

#### **Reduced Daily Doses Annually per Physician**

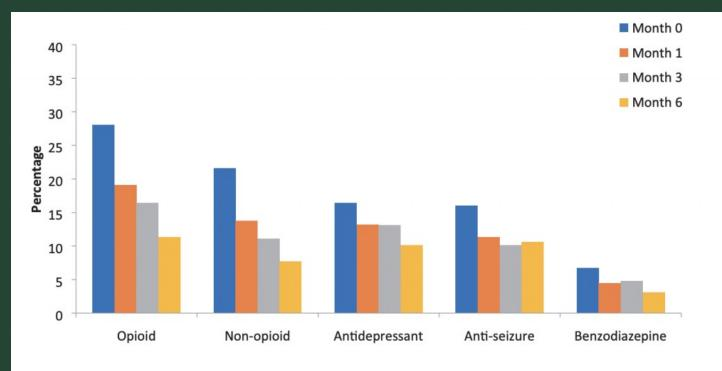


#### Reduced Annual Medicare Spending



Bradford & Bradford, 2016

### Decrease in other prescription drug use over the course of 6 months when cannabis integrated into treatment



% using	Baseline	M1	M3	M6
Opioid	28.1	19.1	16.4	11.3
Non-opioid	21.6	13.8	11.1	7.7
Antidepressant	16.4	13.2	13.1	10.1
Anti-seizure	16	11.3	10.1	10.6
Benzodiazepine	6.7	4.5	4.8	3.1





# Although it may be effective, smoked marijuana as medicine presents challenges

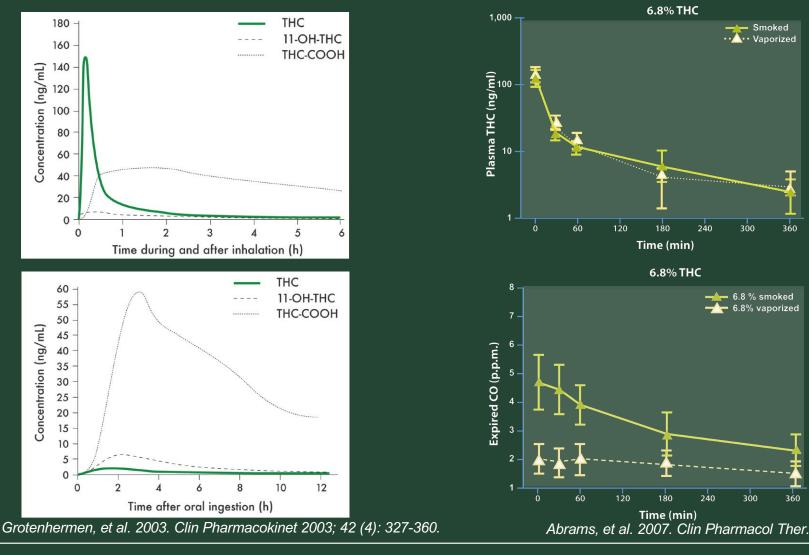
- » Safety of combustible material in clinical setting
- » Second hand smoke as an irritant, possibly health hazard
- » Efficiency and tolerability in smoking naïve
- » Availability of cigarettes with standardized dose
- » Conflict with anti drug laws
- » Possibility of misuse and diversion
- » Difficulty in conducting clinical trials on Schedule I substance whose legal availability is limited



### Mode of Administration Matters: Need to compare efficacy, duration of beneficial and untoward effects

#### Inhaled vs. Edible

CMCR



#### Smoked vs. Vaporized

UC San Diego **CENTER FOR MEDICINAL CANNABIS RESEARCH** 

360

### **Devices for Marijuana Vaporization**







Volcano®





Courtesy David Gorelick, MD





# Alternative Delivery Systems: "Volcano"

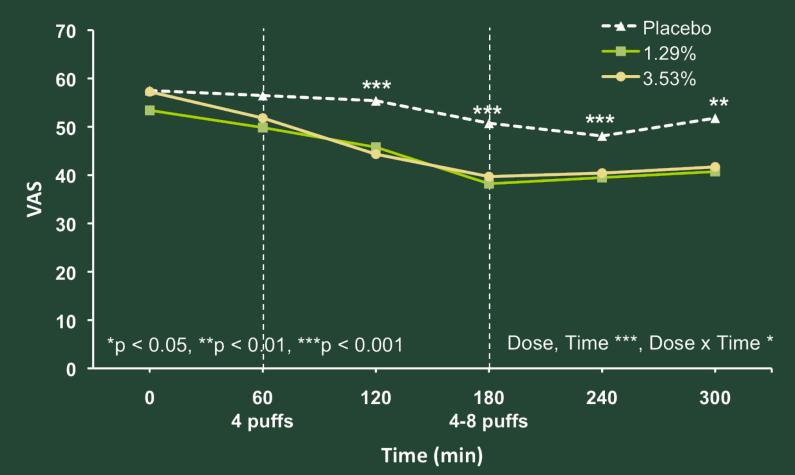
- Cannabis heated to 180°C
- Below the point of combustion (230° C)
- Releases cannabinoids as vapor into balloon
- Inhaled via mouthpiece attached to balloon

STORZ & BICKEL GMBH & CO. KG





# CMCR Wilsey vaporizer study: Low dose THC containing cannabis reduces neuropathic pain



Placebo controlled randomized crossover study of 39 patients with neuropathic pain of mixed etiology treated 2x/d. THC conc. = 0%; 1.3%; 3.5%

Source: Wilsey, et al. Journal of Pain, 2013.



# Nabiximols (Sativex®) oral mucosal spray

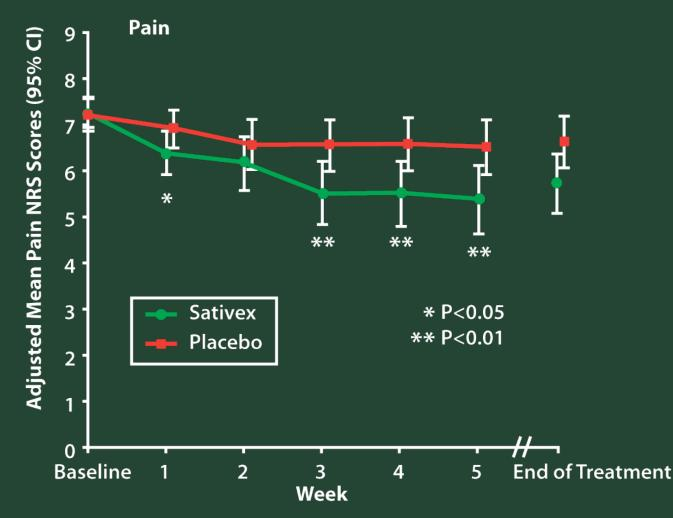
- Pump action oral mucosal spray
- Delivers 0.1 ml per spray of solution containing 25 mg/ml THC and 25 mg/ml CBD
- Derived from botanical sources, thus contains other cannabinoids and non cannabinoids (eg., flavonoids; terpenes)



Image courtesy G. Guy, GW Pharmaceuticals



## Nabiximols (Sativex®) for Neuropathic Pain

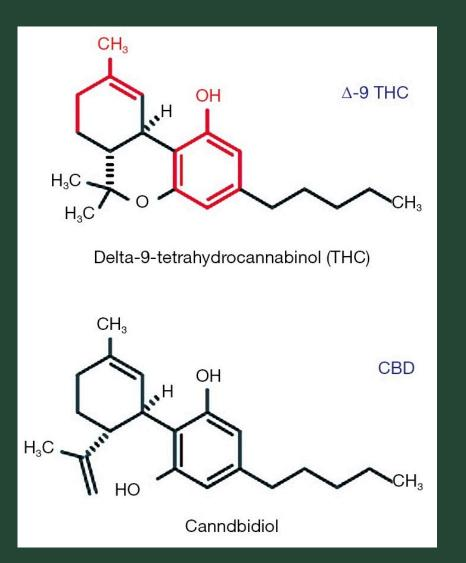


Reduction of global neuropathic pain NRS scores in the two groups during the trial. Weekly mean pain scores were obtained from pain diaries.



Source: Nurmikko, et al. (2007). Pain. 133; 210-220

## **Other Cannabinoids: Cannabidiol**



Terpene phenolic heterocyclic structures of delta-9-tetrahydrocannabinol (THC) and cannabidiol (CBD).

\*Not active at CB1 or CB2

#### No psychoactive effect

**Filloux** FM. Cannabinoids for pediatric epilepsy? Up in smoke or real science? Transl Pediatr. 2015 Oct;4(4):271-82.



CMCR

# Other Cannabinoids: Minor cannabinoids and suggested therapeutic potentials

Cannabinoid	Examples of potential medical application
CBG-A (Cannabigerolic acid)	Metabolic disorders, colon cancer
THC-A (Tetrahydrocannabinolic acid)	Arthritis, neurodegenerative diseases, nausea, appetite loss
CBD-A (Cannabidiolic acid)	Chemotherapy-induced nausea/vomiting (CINV), depression
CBC-A (Cannabichromene acid)	Fungal diseases
CBG (Cannabigerol)	Crohn's disease, bowel disease, certain cancers
CBD-V (Cannabidivarin)	Seizure prevention, Rett syndrome, Duchenne muscular dystrophy (DMD)
CBC-V (Cannabichromevarin)	Osteoporosis, ALS, Muscular dystrophy
CBC (Cannabichromene)	Could inhibit growth of cancer cells, osteoarthritis, neurological diseases
THC-V (Tetrahydrocannabivarin) *	Diabetes, anxiety, PTSD, Alzheimer's disease
CBN (Cannabinol) *	Bacterial infections, ALS, appetite stimulant



CMCR

\* These are psychoactive. The other minor cannabinoids are not psychoactive.

# **Cannabidiol - CBD**

- Natural component of the Cannabis plant
- Constitutes up to 40% of marijuana extracts
- Devoid of typical psychological effects of THC
- Suggested applications as:
  - » Anti-inflammatory
  - » Analgesic
  - » Anti-emetic
  - » Hypnotic and sedative
  - » Drug abuse treatment

- » Antipsychotic
- » Anticonvulsive
- » Neuro-protective
- » Anxiolytic
- » Others

# Antagonism of THC when both contents are administered concomitantly? FAAH inhibition?

Slide information courtesy of Dr. José Alexandre de Souza Crippa, Department of Neurosciences and Behavior, Ribeirão Preto Medical School, University of São Paulo, Brazil



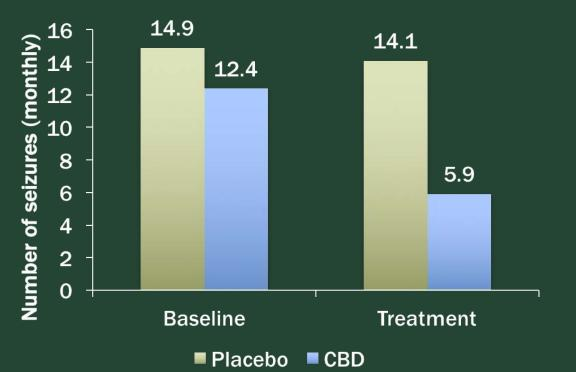
### Possible mechanisms of action of CBD

- » Does not activate CB1 or CB2
- » Desensitizes transient receptor potential channels , eg., TRPV1 : anti-nociceptive to inflammatory pain?
- » Blocks GPR55, which may also play a role in neuropathic and inflammatory pain
- » Enhances glycine receptor activity: anticonvulsant?
- » Inhibits FAAH: increasing availability of anandamide?
- » Enhances 5HT1A receptor: anxiolytic effect?
- » Modulates cytochrome P4502C metabolism of THC to more psychoactive 11-OH THC?



### Cannabidiol (CBD) Significantly Reduces Convulsive Seizure Frequency in Lennox-Gastaut Syndrome (LGS)

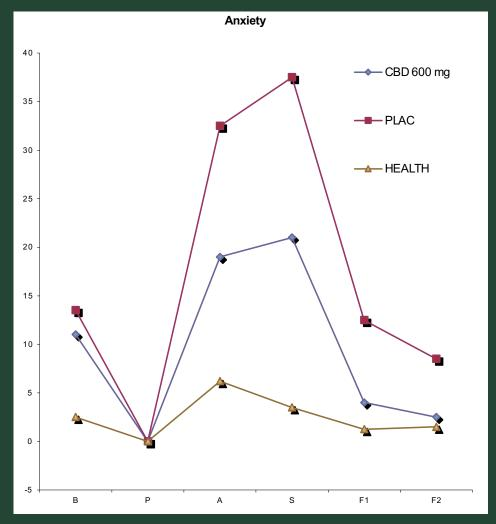
- 120 children/young adults
- 20 mg/kg CBD
- 14-week treatment period
- % with > 50% reduction in frequency (CBD – 43%; Placebo - 27%
- AEs (diarrhea, vomiting, fatigue, etc.

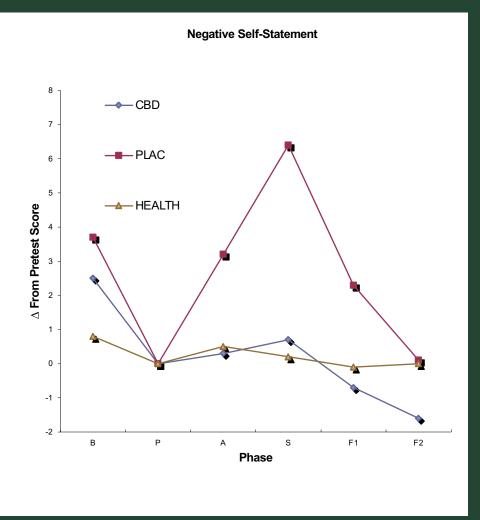


#### Devinsky et al., 2017 (NEJM)



### Cannabidiol Reduces the Anxiety Induced by Simulated Public Speaking in Treatment-Naïve Social Phobia Patients





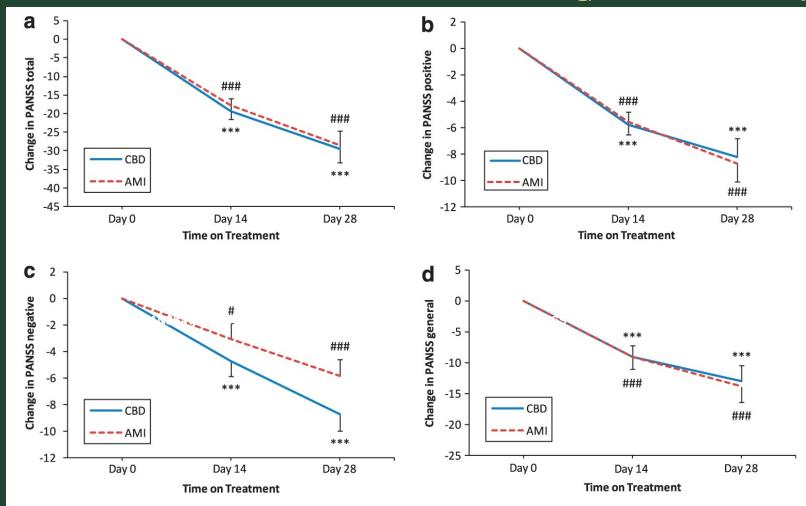
Bergamaschi, et al. Neuropsychopharmacology. 2001;36(6)1219-1226.

Slide information courtesy of Dr. José Alexandre de Souza Crippa, Department of Neurosciences and Behavior, Ribeirão Preto Medical School, University of São Paulo, Brazil.



## CBD Improves Positive and Negative Symptoms of Schizophrenia

42 cases randomized to receive 800 mg/d CBD or amisulpride



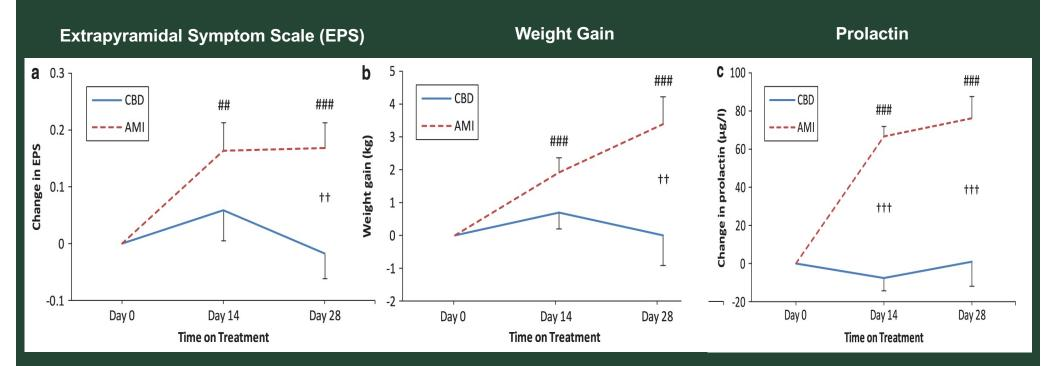
PANSS = Positive and Negative Syndrome Scale.

Data show predicted means and side effects. Statistical significance is calculated between groups and versus baseline, that is,0 (\*CBD, #AMI;  $^{\#}P \leq 0.001$ ;  $^{***/\#\#\#}P \leq 0.05$ ).



Leweke FM, Transl Psychiatry. 2012 Mar 20;2:e94.

### Compared to Atypical Antipsychotic Amisulpride, CBD Does Not Worsen Extrapyramidal Symptoms, and Is Not Associated with Weight Gain or Elevated Prolactin

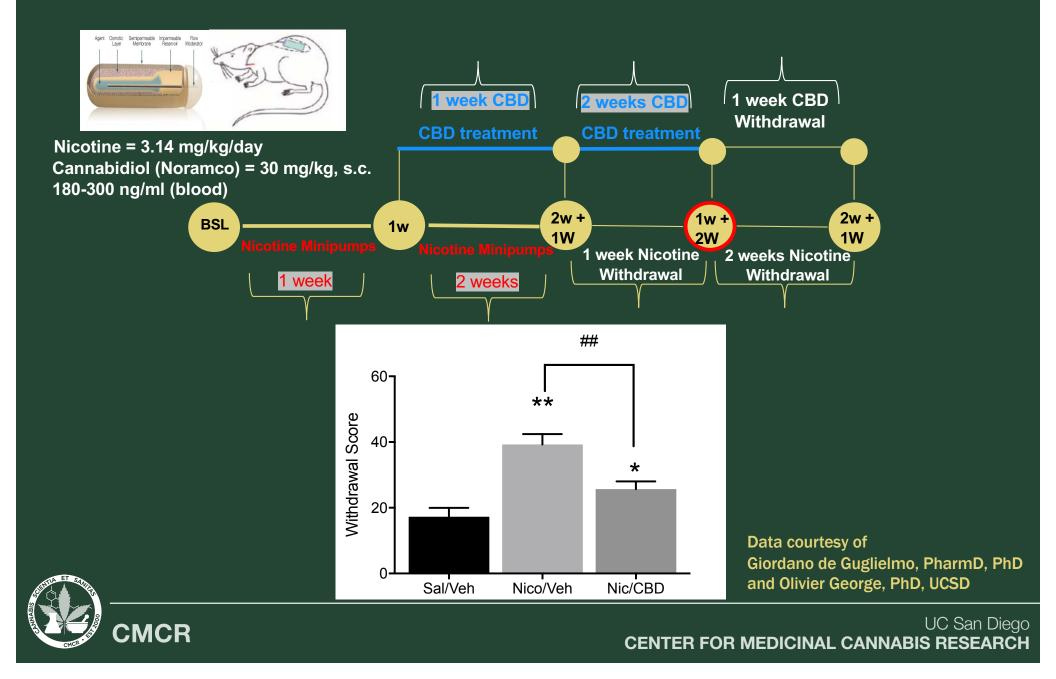


Data show predicted means and side effects. Statistical significance is calculated between groups (<sup>++</sup> $P \le 0.01$ , <sup>+++</sup> $P \le 0.001$  and versus baseline, that is, 0 (\*CBD, <sup>#</sup>AMI; <sup>##</sup> $P \le 0.01$ ; <sup>###</sup> $P \le 0.05$ ; \*/<sup>#</sup> $P \le 0.001$ ).

Leweke FM, Transl Psychiatry. 2012 Mar 20;2:e94.



#### **CBD** attenuates nicotine withdrawal



#### What are the downsides of medicinal cannabis?

- » Acute effects: alertness; cognitive; mood; cardiovascular
  - Effects on driving, work, studying?
  - Some of these effects wear off (habituation) with regular use
- » Longer term use: long term effects of cannabinoids as medicines unknown. Data from recreational use:
  - Moderate use in adults <u>not</u> associated with organ system injury\* based on 2017 National Academies review. However:
  - Effects on youth, eg., developing brain, unclear. Many negative effects reported, eg., IQ loss, psychosis risk, but "chicken vs egg" conundrum
  - Effects in other groups? eg., elderly, underlying conditions
- » Interactions with other medicines/drugs: clear amplification of neurocognitive effects; other pharmacologic interactions unclear.



#### Meta-analyses of cannabis intoxication and automobile crashes (Rogeberg et al., 2016)

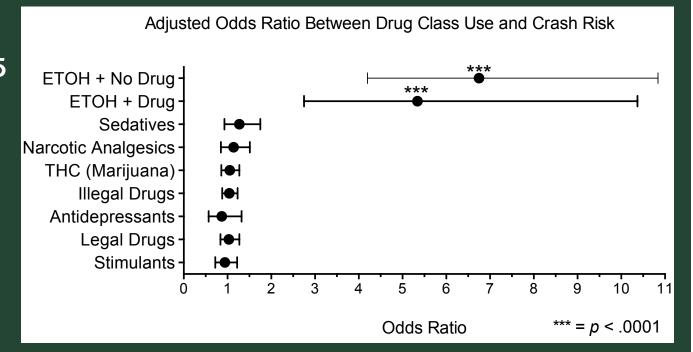
Study	Odds Ratio [95% CI]	Weight Odds Ratio
Terhune, 1983, United States Williams et al, 1985, United States Terhune et al, 1992, United States Longo et al, 2000, Australia Lowenstein, 2001, United States Mura et al, 2003, France Brault et al, 2004, Canada Drummer et al, 2004, Australia Assum, 2005, Norway Blows et al, 2005, New Zealand Laumon et al, 2005, France Mathijssen , 2005, Netherlands Woratanarat et al, 2009, Thailand Hels et al, 2011, Denmark Hols et al, 2011, Denmark Hols et al, 2011, Netherlands Hels et al, 2011, Norway Hels et al, 2011, Norway Hels et al, 2011, Norway Liet al, 2011, Lithuania Kuypers et al, 2012, Belgium Ojerde et al, 2013, Norway Li et al, 2013, United States Poulson et al, 2014, New Zealand Poulson et al, 2014, New Zealand Romano et al, 2014, United States Dubols et al, 2013, United States		$\begin{array}{c} 1.54\% & 1.25 \left[ 0.35 \right] 4.43 \right] \\ 2.35\% & 0.63 \left[ 0.24 \right] 1.67 \right] \\ 2.79\% & 0.75 \left[ 0.31 \right] 1.81 \right] \\ 4.75\% & 0.91 \left[ 0.50 \right] 1.83 \right] \\ 0.87\% & 0.86 \left[ 0.15 \right] 4.93 \right] \\ 5.44\% & 2.50 \left[ 1.49 \right] 4.18 \right] \\ 6.92\% & 1.60 \left[ 1.08 \right] 2.36 \right] \\ 2.42\% & 2.21 \left[ 0.84 \right] 5.78 \right] \\ 0.46\% & 2.40 \left[ 0.21 \right] 2.778 \right] \\ 1.29\% & 0.80 \left[ 0.20 \right] 3.25 \right] \\ 8.99\% & 1.43 \left[ 1.13 \right] 1.81 \right] \\ 3.08\% & 1.45 \left[ 0.64 \right] 3.29 \right] \\ 2.32\% & 1.00 \left[ 0.37 \right] 2.69 \right] \\ 1.53\% & 2.17 \left[ 0.61 \right] 7.75 \right] \\ 3.21\% & 1.88 \left[ 0.85 \right] 4.16 \right] \\ 0.63\% & 0.29 \left[ 0.04 \right] 2.11 \right] \\ 1.67\% & 3.91 \left[ 1.17 \right] 1.307 \right] \\ 0.68\% & 0.22 \left[ 0.03 \right] 1.50 \right] \\ 0.48\% & 6.39 \left[ 0.50 \right] 7.286 \right] \\ 1.54\% & 13.40 \left[ 3.35 \right] 45.44 \right] \\ 2.60\% & 1.30 \left[ 0.79 \right] 4.56 \right] \\ 8.68\% & 1.84 \left[ 1.42 \right] 2.39 \right] \\ 3.08\% & 1.31 \left[ 0.58 \right] 2.97 \right] \\ 3.15\% & 0.99 \left[ 0.44 \right] 2.21 \right] \\ 2.43\% & 1.45 \left[ 0.60 \right] 1.41 \right] \\ 5.65\% & 1.00 \left[ 0.82 \right] 1.21 \right] \\ 10.63\% & 1.00 \left[ 0.82 \right] 1.21 \right] \\ 10.63\% & 1.00 \left[ 0.82 \right] 1.21 \right] \\ 10.63\% & 1.00 \left[ 0.82 \right] 1.21 \right] \\ 10.63\% & 1.00 \left[ 0.82 \right] 1.21 \right] \\ 10.63\% & 1.00 \left[ 0.82 \right] 1.21 \right] \\ 10.63\% & 1.00 \left[ 0.82 \right] 1.21 \right] \\ 10.63\% & 1.00 \left[ 0.82 \right] 1.21 \right] \\ 10.63\% & 1.00 \left[ 0.82 \right] 1.21 \right] \\ 10.63\% & 1.00 \left[ 0.82 \right] 1.21 \right] \\ 10.63\% & 1.00 \left[ 0.82 \right] 1.21 \right] \\ 10.63\% & 1.00 \left[ 0.82 \right] 1.21 \right] \\ 10.63\% & 1.00 \left[ 0.82 \right] 1.21 \right] \\ 10.63\% & 1.00 \left[ 0.82 \right] 1.21 \right] \\ 10.63\% & 1.00 \left[ 0.82 \right] 1.21 \right] \\ 10.63\% & 1.00 \left[ 0.82 \right] 1.21 \right] \\ 10.63\% & 1.00 \left[ 0.82 \right] 1.21 \right] \\ 10.63\% & 1.00 \left[ 0.82 \right] 1.21 \right] \\ 10.63\% & 1.00 \left[ 0.82 \right] 1.21 \right] \\ 10.85\% & 1.00 \left[ 0.82 \right] 1.21 \right] \\ 10.85\% & 1.00 \left[ 0.82 \right] 1.21 \right] \\ 10.85\% & 1.00 \left[ 0.82 \right] 1.21 \right] \\ 10.85\% & 1.00 \left[ 0.82 \right] 1.21 \right] \\ 10.85\% & 1.00 \left[ 0.82 \right] 1.21 \right] \\ 10.85\% & 1.00 \left[ 0.82 \right] 1.21 \right] \\ 10.85\% & 1.00 \left[ 0.82 \right] 1.21 \right] \\ 10.85\% & 1.00 \left[ 0.82 \right] 1.21 \right] \\ 10.85\% & 1.00 \left[ 0.82 \right] 1.21 \right] \\ 10.85\% & 1.00 \left[ 0.82 \right] 1.21 \right] \\ 10.85\% & 1.00 \left[ 0.82 \right] 1.21 \right] \\ 10.85\% & 1.00 \left[ 0.82 \right] 1.21 \right] \\ 10.85\% & 1.00 \left[ 0.82 \right] 1.21 \right] \\ 10.85\% & 1.00 \left[ 0.82 \right] 1.21 \right] \\ 10.85\% & 1.00 \left[ 0.82 \right] 1.21 $
Total (95% CI)	0.0 0.2 1.0 5.0 40.0 Observed Outcome	100.00% 1.36 [1.15 , 1.61]

Random effects: OR 1.36 (1.15-1.61 Meta-regression: OR 1.22 (1.1-1.36)



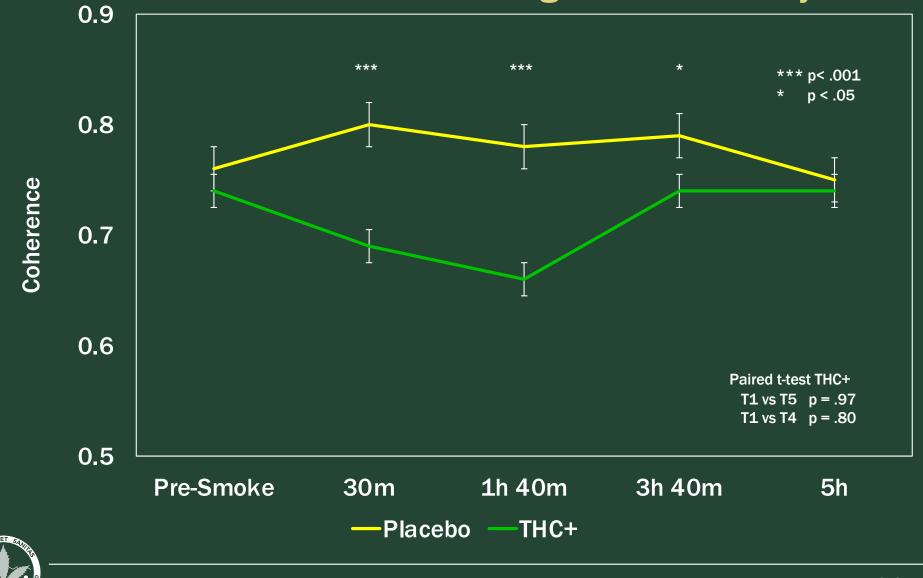
#### NHTSA Crash Risk Study (Compton and Berning, 2015)

- First large scale U.S. study to include drugs other than alcohol
- 3,000 crash-involved and 6,000 control drivers in Virginia Beach, VA
- 24h/7 days per week response to crashes over 20 month period
- Match crashes by visiting site one week later, same time of day
- THC+ in blood
- Unadjusted OR = 1.25
- Adjusted OR = 1.05
- Low substance use prevalence: ~7% drivers were THC+; National Roadside Survey found 12.6% with THC



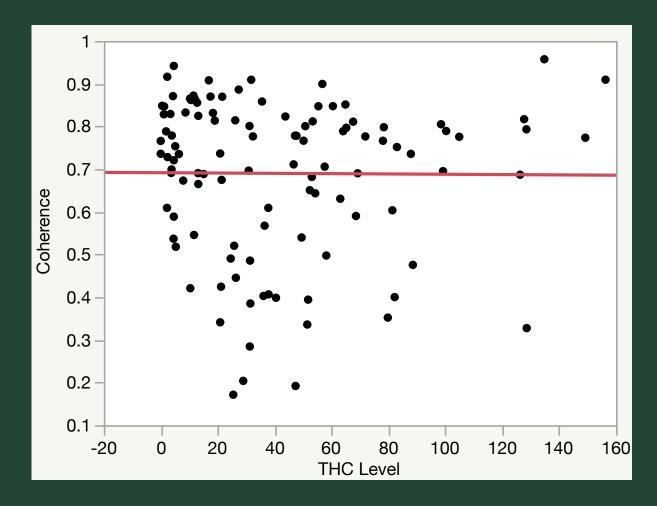


#### Car Following – Coherence Reduced by MJ\* (\*ability to adjust to movement of car ahead of you) 30 minutes Post-Smoking in CMCR study



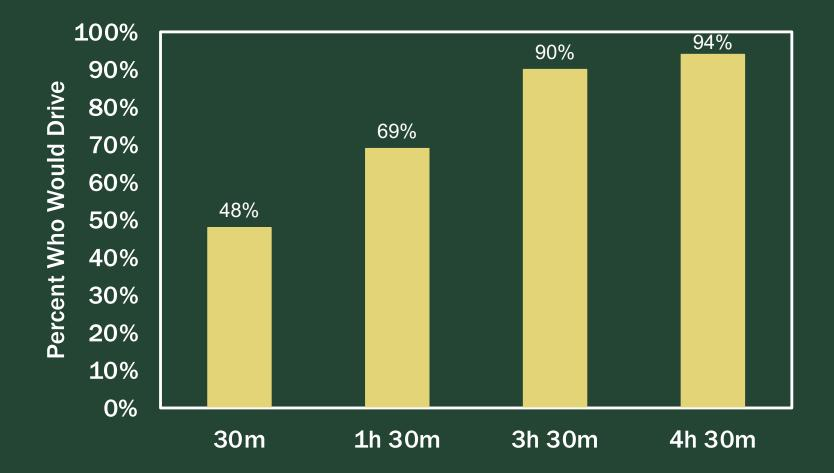
MCR

Relationship Between Car Following Coherence and Whole Blood THC Levels Immediately Post-Smoking THC containing cannabis



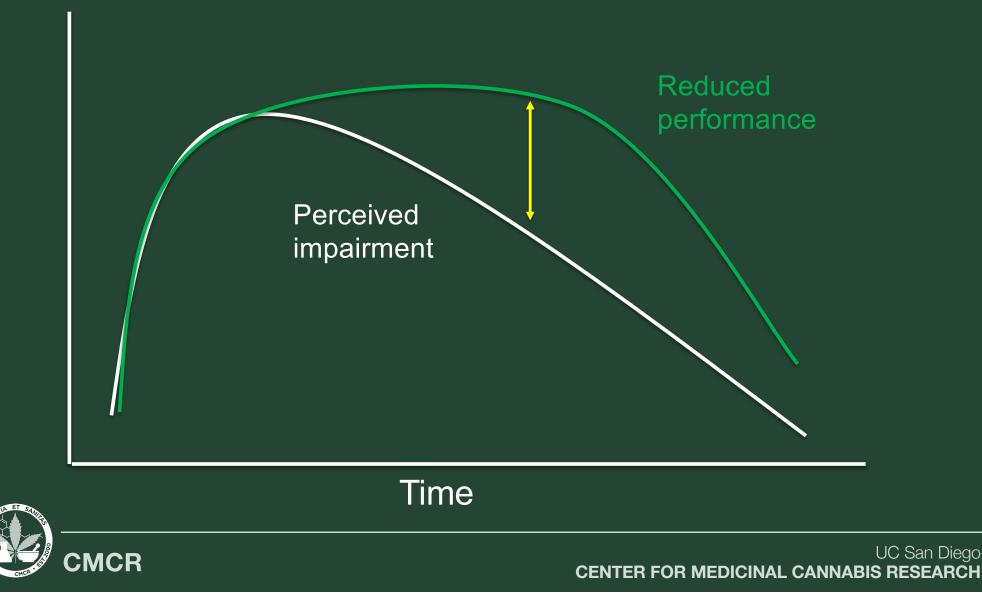


# Proportion of those receiving THC containing cannabis saying they would drive in their current state

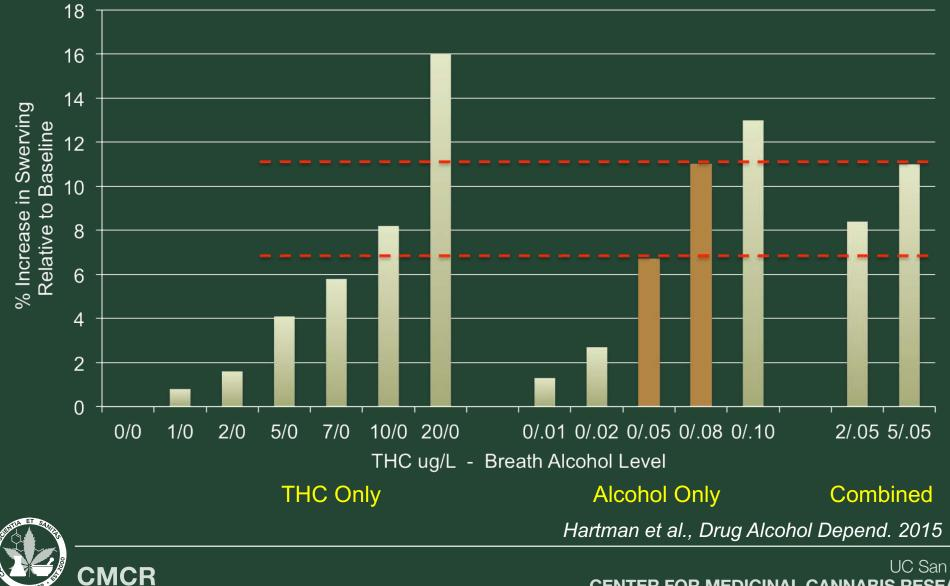




### **Self-perception vs. Performance**



### Cannabis blood levels/Breath alcohol level and simulator swerving



### Summary of current status of Medicinal Cannabis/Cannabinoid Modulators

- Smoked/vaporized cannabis, and extracts containing THC/CBD mix probably efficacious in neuropathic pain and spasticity from MS
- Cannabidiol showing initial promise in treatment of anxiety, psychosis, and intractable epilepsy (eg., FDA approved Epidiolex for seizures in Dravet; Lennox Gastaud; Tuberous Sclerosis)
- CBD may have anti-craving actions: addictions treatment?
- Cannabis with THC content may have opioid sparing effects
- Possible efficacy in sleep disorders treatment :THC, CBD or both?



#### **Possible Roles of Cannabinoid Modulators**

- Synthetic THC-like molecules efficacious in appetite stimulation and control of nausea. Potential safety & utility of other synthetic CB1 agonists not yet established
- CB1 antagonists, partial agonists may be useful in appetite suppression, but adverse psychiatric effects have been problematic, eg., rimonabant
- Fatty Acid Amide Hydrolase [FAAH] inhibitors promising in animal models of chronic pain [caution re neuro complications, eg., BIA 10-2474?]
- Anti-inflammatory actions of cannabinoids, including natural and synthetic, deserve further exploration



### Once we clear the smoke: Examples of future research directions on medicinal cannabis

- Studies to address how patient diversity affects treatment response and vulnerability to adverse effects
  - » Sex; Age; prior experience with cannabis; co-occurring conditions eg., psychiatric; non cannabis substance disorders; medical, eg.,heart disease; liver disease
- Studies on differential effectiveness, adverse effects, of various delivery systems
  - » eg., smoked; other inhalational; oral; transdermal; oral-mucosal; suppositories
- Studies on specific cannabinoids
  - » ,eg., THC, CBD, their combination. Other cannabinoids and terpines?
- Studies on synergistic or sparing effects
  - » Reduce or replace opioids, benzodiazepines, or other medications?
- Studies on dosing:
  - » eg., are therapeutic [such as analgesic] effects gained at lower doses than psychoactive? Effects of cannabinoid combinations



## Acknowledgements

Much of the Data Presented was with thanks to all our Study Volunteers and to Collaborating Investigators and Sponsors

**Center for Medicinal Cannabis Research** Igor Grant, MD Director

Co-Directors
J. Hampton Atkinson, MD

Thomas D. Marcotte, PhD

Steering Committee

David Grelotti, MD (Medical Director); Ron Ellis, MD, PhD (Director of Clinical Research Services); Robert Fitzgerald, PhD (Director of Clinical Chemistry and Toxicology); Jeremiah Momper, PhD (Reference Lab Director); Ji Sun, PharmD (Director of Investigational Pharmacy); Mark Wallace, MD

Senior Staff

Jennifer Marquie-Beck, MPH, Felicia Roston, Carla Ingle, Clint Cushman, Debra Cookson, MPH

#### CMCR Associated Investigators Kristin Cadenhead, MD Mariana Cherner, PhD Ziva Cooper, PhD Nicolas DiPatrizio, PhD Guido Frank, MD G. de Guglielmo, PharmD, PhD Brook Henry, PhD Fatta Nahab, PhD

#### **CMCR Funding Sources**

State of California Wholistic Research & Education Foundation Krupp Endowed Fund NIH NIDA Essential Tremor Foundation



UC San Diego CENTER FOR MEDICINAL CANNABIS RESEARCH

Alysson Muotri, PhD

Jacques Nguyen, PhD

Rudy Ortiz, PhD

Gabe Silva, PhD

**Doris Trauner, MD** 

William Perry, PhD

Jeremy Pettus, PhD

Veena Ranganath, MD

# **Medical Cannabis**

# Thank you!

#### Igor Grant, MD, Director

Co-Directors J. Hampton Atkinson, MD & Thomas D. Marcotte, PhD

www.cmcr.ucsd.edu

